STEPS FOR ACCESS N-LIST:

Go to website : Nlist/inflibnet

Click on : Login

Enter Your User ID : Your email ID

Password : Please follow the steps and

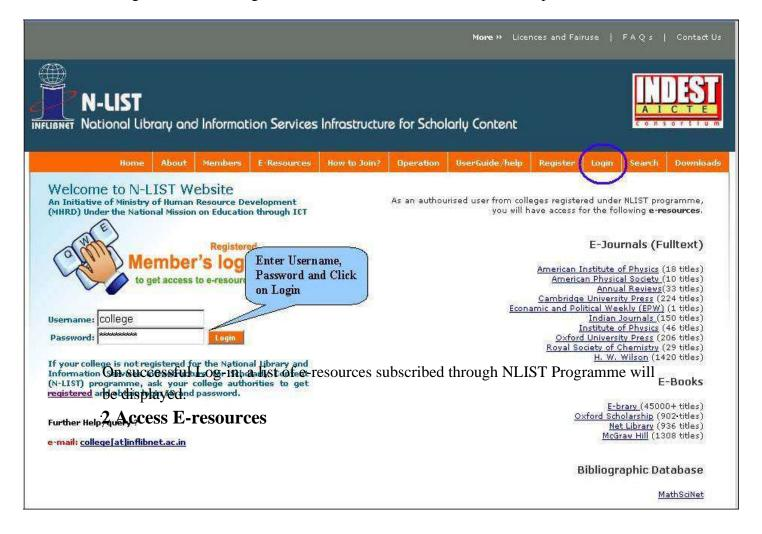
reset the password

How to Access E-Resources through N-LIST?

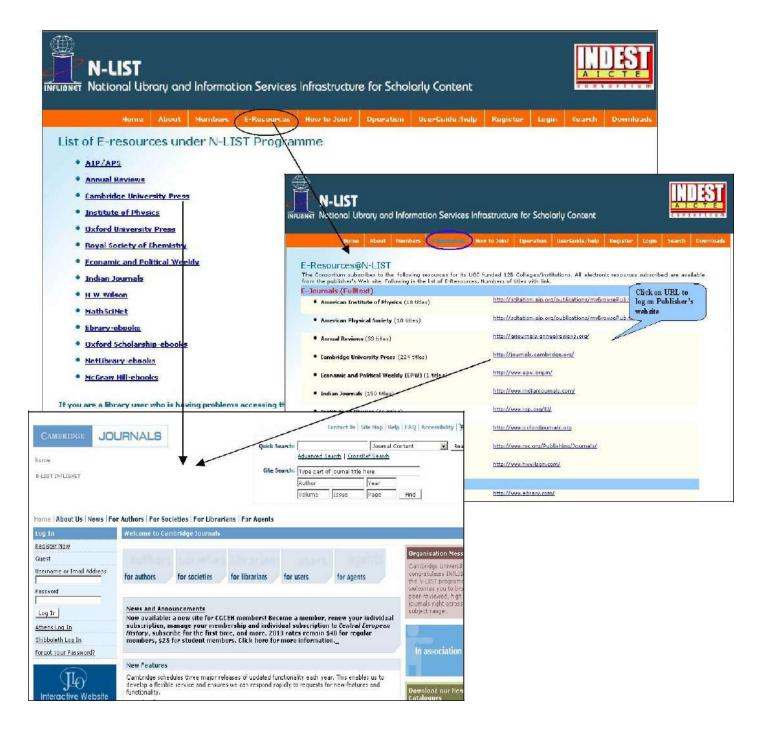
Follow the steps given below in order to access e-resources through N-LIST Programme

1. Login

Launch your Internet Browser (Internet Explorer or Google Chrome) and Log on to http://nlist.inflibnet.ac.in. Enter Your Username and Password in text entry box and click on **Login** as shown below. If you do not have username and password, please contact your college authorities to register with N-LIST and obtain username and password.

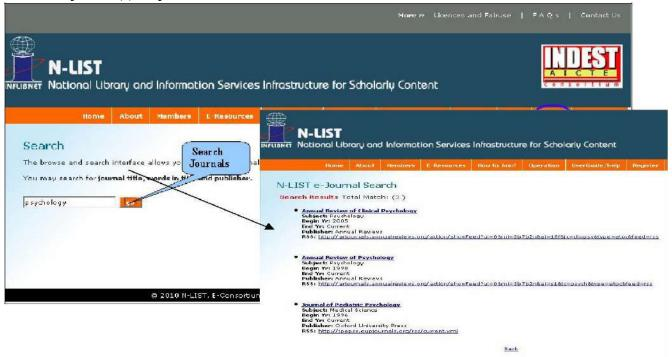


Click on the desired **e-resource** to reach out to the full-text e-resource on publisher's website. For further help in search, browse or navigate articles / book chapters through publisher's website, Click on **User Guide / Help** from navigation bar and download user manual and tutorials.



3. Searching Journals Titles Covered Under N-LIST Programme

Click on "Search" option on navigation bar of N-LIST Web Site to search journals covered under the N-LIST Programme. Enter name of journal or a subject term in text entry box and click on "Go". Search results will be displayed with link to full-text of journal(s) on publisher's Web site.



Click on x button on your browser to logout.

